

# CastleMoore Seasonal Advantage Portfolio





## **Investment Objectives**

• To gain exposure to seasonal trends occurring in the equity and fixed income markets using a combination of seasonal, technical, and fundamental analysis to tactically allocate positions.

## **Investment Strategies**


• Invest in stocks that are included in the S&P 1500 Index and TSX Composite, as well as all marketable North American listed Exchange Traded Funds (including fixed income and international oriented ETFs).

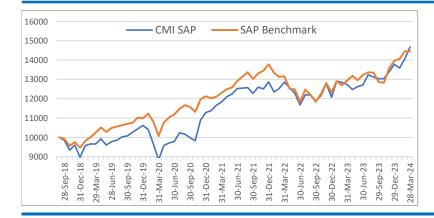
## What are the Primary Risks?\*

• Company specific and stock market risks.

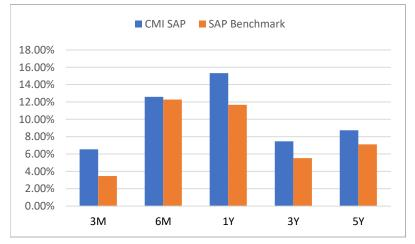
#### Who Should Invest?

• This portfolio is appropriate for investors with previous active equity management experience and/or a moderate level of risk tolerance and return objectives.





Key Measures		
Statistic	CMI SAP	SAP Benchmark
3M Rate of Return	6.54%	3.46%
6M Rate of Return	12.59%	12.28%
1Y Rate of Return	15.31%	11.66%
3Y Annual Rate of Return	7.46%	5.53%
5Y Annual Rate of Return	8.72%	7.11%
Annual Volatility	2.03%	2.45%



Top Holdings		
Asset Name	Weight	
Canadian Cash	24.10%	
iShares MSCI ACWI ex US ETF	19.80%	
iShares S&P/TSX Capped Energy Index ETF	15.10%	
Invesco DB Agriculture Fund	12.50%	
iShares S&P GSCI Commodity-Indexed Trust	10.10%	
Invesco DB Commodity Index Tracking Fund	9.10%	
iShares Global Timber & Forestry ETF	5.10%	
Purpose Bitcoin ETF C\$ Hedged	4.80%	
Invesco S&P 500 Downside Hedged ETF	4.30%	
VanEck Gold Miners ETF	2.60%	

All performance figures and values are net of management and performance fees. Returns are calculated using a time weighted calculation, include currency effects and consolidate accounts under the portfolio model which may include off model holdings. Data is provided by Ndex Systems Inc..

The SAP Benchmark is calculated based on a weighted average of the TSX Composite Index, the S&P 500, and the US 7-10 Year Treasury Bond price.

<sup>\*</sup> All investments involve risk. Past performance is not an indicator or guarantee of future performance. The value of securities can change from day to day and due to many variables including but not limited to, market and economic conditions, interest rates, currency fluctuations, inflation and political events.