

CastleMoore North American Diversified Portfolio SEPTEMBER 2019



Investment Objectives

 To have better than benchmark results with lower or equal volatility

Investment Strategies

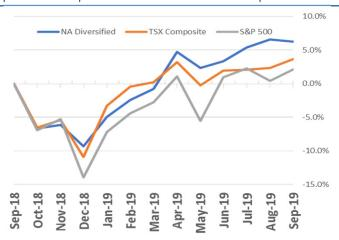
• Using a combination of technical, fundamental and quantitative strategies, a portfolio of stocks is selected to provide diversification across market capitalization, strategy, geographical area and industrial groups. <u>An income component is incorporated for Balanced and Balanced Growth portfolios</u>

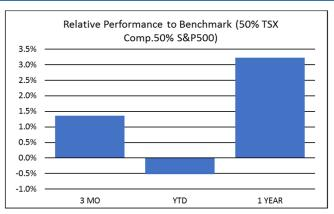
What are the Risks?

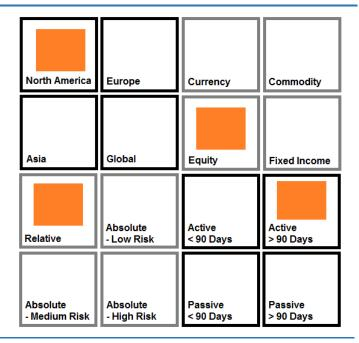
• Main risks of the portfolio are market and currency. Due to large and medium securities liquidity is minimal

Who Should Invest?

• Anyone that is familiar with stock market volatility or investors with medium to long term time horizons. It is possible to experience losses over a 12 month period.







Key Measures

| | 3 МО | YTD | 1 YEAR |
|-----------------|------|-------|--------|
| NA Diversified | 2.8% | 17.0% | 6.1% |
| Balanced Growth | 2.5% | 13.8% | 5.8% |
| Balanced | 2.0% | 11.4% | 5.4% |
| TSX Composite | 1.7% | 16.3% | 3.6% |
| S&P500 Index | 1.2% | 18.7% | 2.2% |

Portfolio returns are after fees, and are a composite of actual client results, Index returns are based on gross returns
Bal Growth is NA Div'fd portfolio with a 30% Income Component
Balanced is NA Div'fd portfolio with a 50% Income Component

Top 10 Holdings

| Asset Name | %Weight |
|--------------------------|---------|
| CASH | 8.8 |
| ROYAL BANK OF CANADA | 6.2 |
| MASTERCARD INC CL-A | 5.6 |
| BANK OF NOVA SCOTIA | 5.3 |
| HCP INC | 5.2 |
| ALGONQUIN PWR&UTILITIES | 5.1 |
| BANK OF MONTREAL | 5.1 |
| CGI INC CL-A SUB VTG | 4.9 |
| FIRST TR DJ INTERNET ETF | 4.6 |
| BAXTER INTL INC | 4.5 |

Disclaimer: All performance figures and values are net of management and performance fees. Returns are calculated using a time weighted calculation, include currency effects and consolidate all accounts under the portfolio model which may include off-model holdings. Data is provided by Ndex Systems Inc.. Past performance is not an indicator or guarantee of future performance.